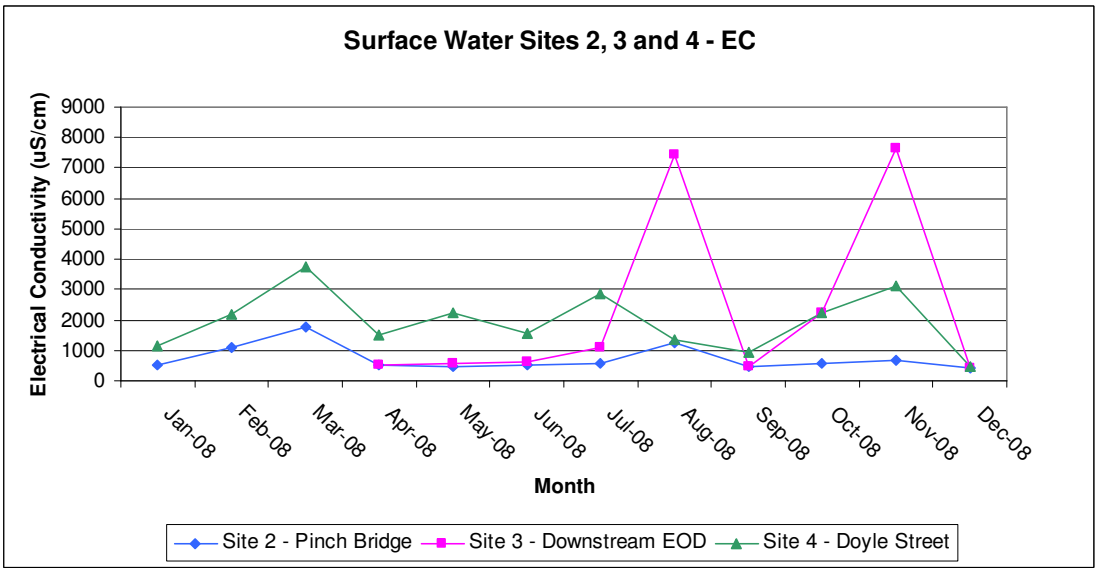
Surface Water Sites 2, 3 and 4 - EC
Electrical Conductivity (uS/cm)
9000
8000
7000
6000
5000
4000
3000
2000
1000
0
Jan-08
Feb-08
Mar-08
Apr-08
May-08
Jun-08
Jul-08
Aug-08
Sep-08
Oct-08
Nov-08
Dec-08
Month
Site 2 - Pinch Bridge
Site 3 - Downstream EOD
Site 4 - Doyle Street

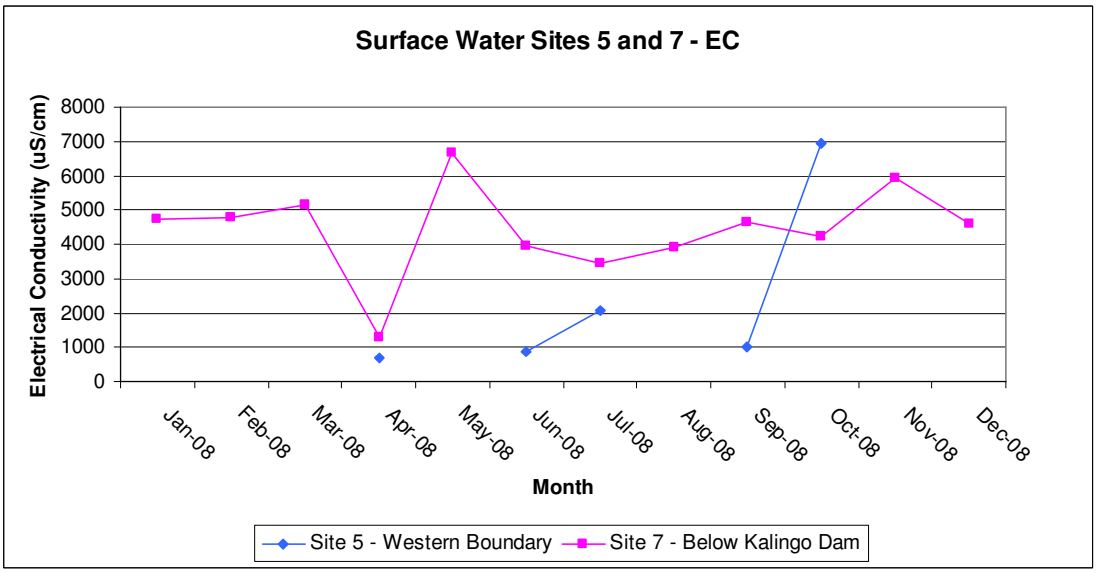
Surface Water Sites 5 and 7 - EC
Electrical Conductivity (uS/cm)
8000
7000
6000
5000
4000
3000
2000
1000
0
Jan-08
Feb-08
Mar-08
Apr-08
May-08
Jun-08
Jul-08
Aug-08
Sep-08
Oct-08
Nov-08
Dec-08
Month
Site 5 - Western Boundary
Site 7 - Below Kalingo Dam

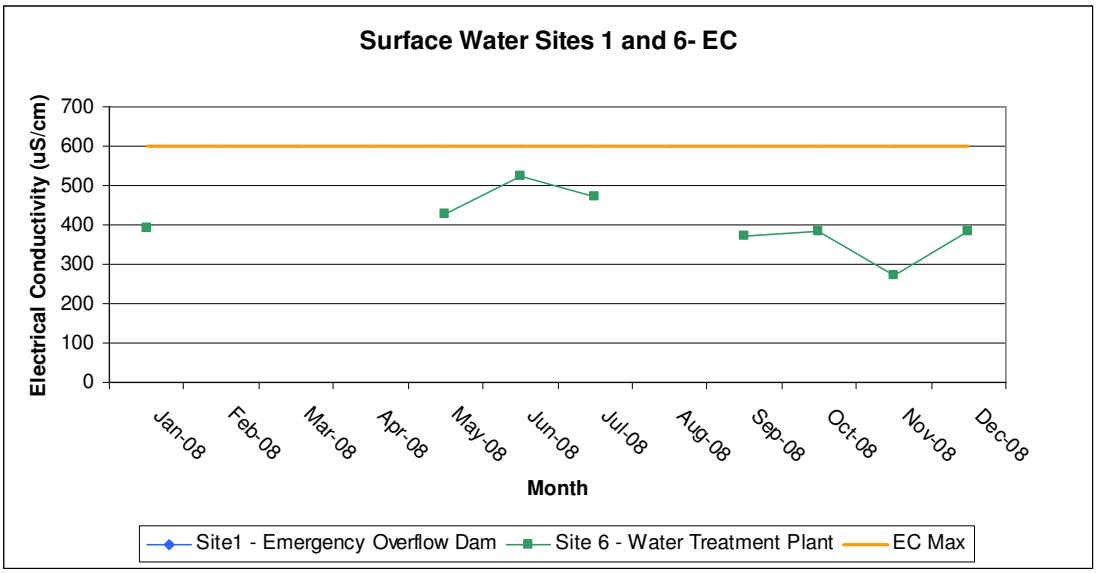
Surface Water Sites 1 and 6- EC
Electrical Conductivity (uS/cm)
700
600
500
400
300
200
100
0
Jan-08
Feb-08
Mar-08
Apr-08
May-08
Jun-08
Jul-08
Aug-08
Sep-08
Oct-08
Nov-08
Dec-08
Month
Site1 - Emergency Overflow Dam
Site 6 - Water Treatment Plant
EC Max

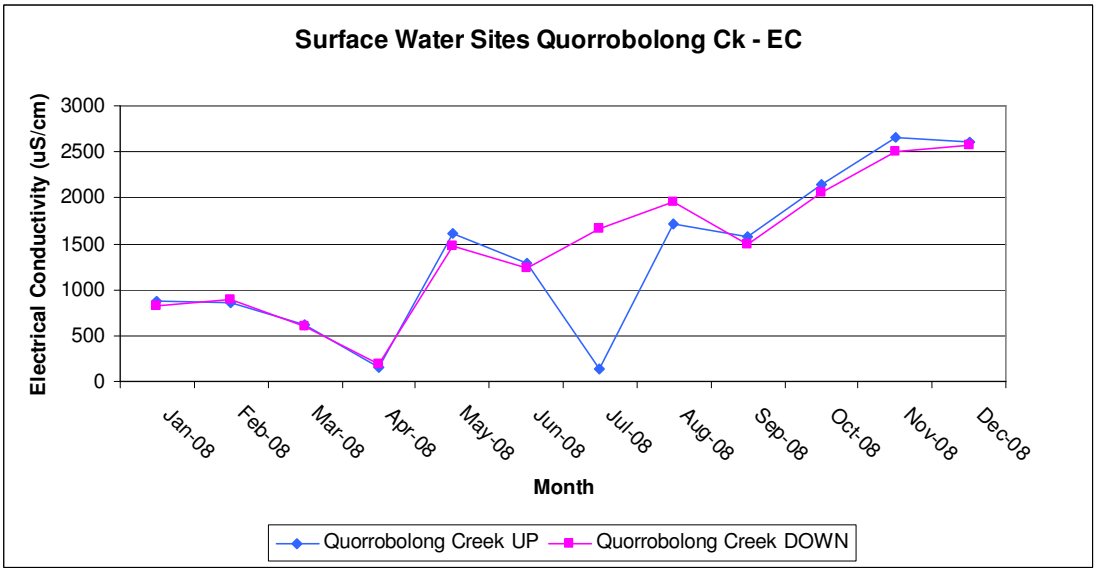
Surface Water Sites Quorrobolong Ck - EC
Electrical Conductivity (uS/cm)
3000
2500
2000
1500
1000
500
0
Jan-08
Feb-08
Mar-08
Apr-08
May-08
Jun-08
Jul-08
Aug-08
Sep-08
Oct-08
Nov-08
Dec-08
Month
Quorrobolong Creek UP
Quorrobolong Creek DOWN